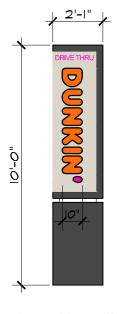
SIGN CODE:

I SF SIGN AREA = I LINEAR FT FRONTAGE SIGN SHALL NOT EXCEED 25 SF IN AREA IO'-O" MAX FROM GROUND TO BOT OF SIGN I5'-O" MAX FROM GROUND TO TOP OF SIGN

SIGN SCHEDULE				
QTY	LOCATION	OVERALL DIMENSIONS	LETTERS	AREA
1	PYLON SIGN	2'-1"L × 10'-0"H × 2'-1"D	10" H	25 SF





FRONT VIEW

SIDE VIEW

PROPOSED PYLON SIGN

SCALE: 1/4"=1'-0"





NOVEMBER 12, 2018



PROPOSED SOUTH ELEVATION

SCALE: 1/8"=1'-0"

PROPOSED EAST ELEVATION

SCALE: 1/8"=1'-0"







1"= 30'











C



D



E

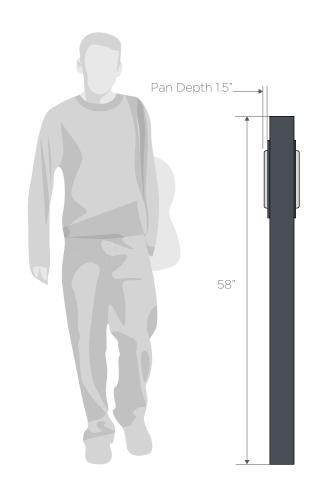



F



G







PMS	Vinyl / Paint
PMS 165	3M #3630-3123
PMS 219	3M #3630-1379
PMS 7540	3M #-220-41
PMS COOL GRAY 1C	

The intent of this drawing is to show a conceptual representation of the proposed signage. Due to variations in printing devices and substrates the finished product may differ sightly from drawings

DIRECTIONAL SIGN - Fabrication / Install Details

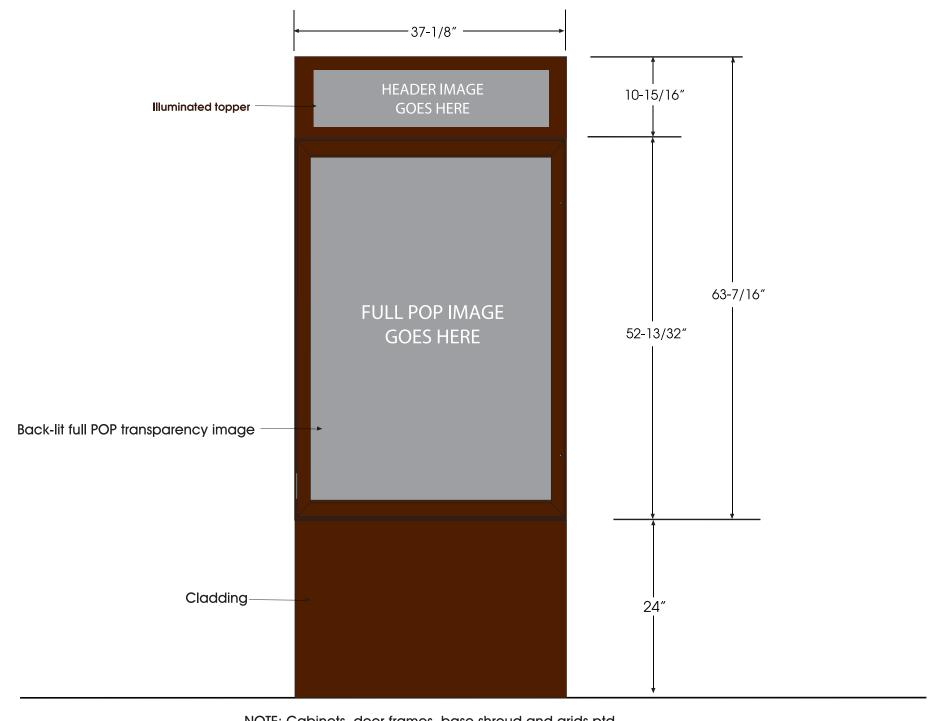
 Date:
 10/04/2018

 Scale:
 1/16"

 Drawn:
 P.Charboneau

DD-SS-DS-01 DRAWING NAME:

DUNKIN'



NOTE: Cabinets, door frames, base shroud and grids ptd.

Benjamin Moore 2116-10 Night Shade semi-gloss

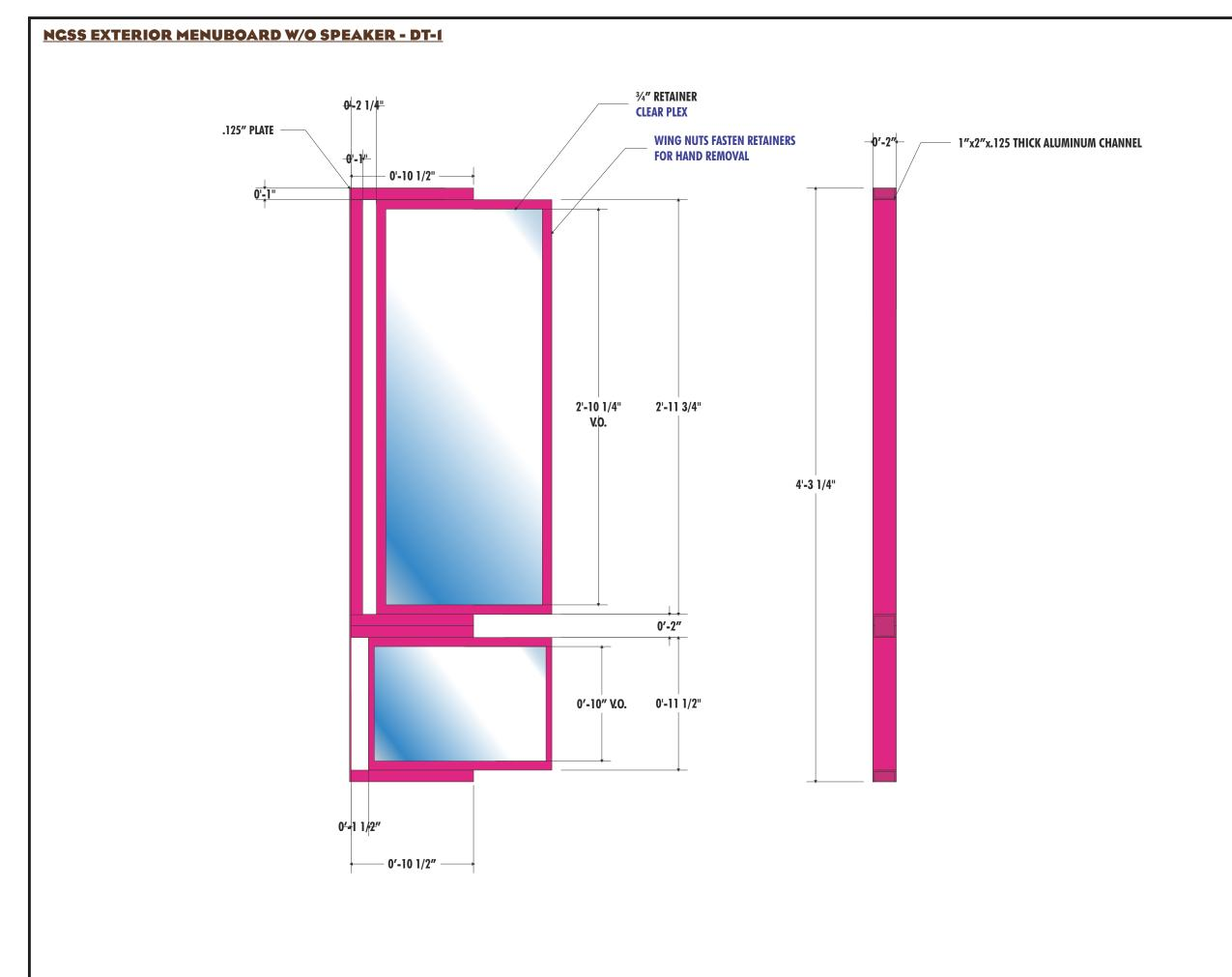
NOTE: THESE DRAWINGS ARE FOR IMAGE DESIGN GUIDANCE ONLY. IT IS THE SOLE RESPONSIBILITY OF THE ARCHITECTS AND ENGINEERS RETAINED BY THE FRANCHISEE TO PREPARE ALL NECESSARY CONSTRUCTION DOCUMENTS FOR THE PARTICULAR PROJECT LOCATION. DUNKIN' BRANDS, INC., THEIR AGENTS AND EMPLOYEES, DO NOT WARRANT THE ACCURACY OF THESE DRAWINGS, NOR DOES DUNKIN' BRANDS, INC. GUARANTEE THAT THESE DRAWINGS AND THEIR COMPONENTS MEET THE REQUIREMENTS OF ANY FEDERAL, STATE OR LOCAL LAWS, REGULATIONS, ORDINANCES, BUILDING CODES OR INDIVIDUAL SITE CONDITIONS. IT IS THE SOLE RESPONSIBILITY OF THE FRANCHISEE AND OF THE ARCHITECT AND ENGINEERS RETAINED BY THE FRANCHISEE TO ENSURE COMPLIANCE WITH ALL APPLICABLE LAWS, REGULATIONS, ORDINANCES, CODES AND OTHER REQUIREMENTS, INCLUDING, WITHOUT LIMITATION, AMERICANS WITH DISABILITIES ACT.



4949 South 110th Street PO Box 20020 Greenfield, WI 53220-0020 414.529.7131



Revisions:	DD Rotating Preview Board (Optional)	Date: 9/30/09
		Scale: NTS
		Drawn: C HART
	FILE	DT-6



HILTONDISPLAYS

106 W. Summit Hill Dr. • Knoxville TN 37902 P 800 353 9132 • F 864 242 2204 email: dunkinsigns@hiltondisplays.com

PART NUMBER

DD-DT-MB-NS

DESCRIPTION

2 PANEL DD MENUBOARD NO SPEAKER

CUSTOMER CONTACT

Michele Inglese

SALESMAN / PM

Preston Smith

DESIGNER

B.PERRY

DWG. DATE

10-16-14

REV. DATE / REVISION

06-19-15	10" Depth
07-22-15	8" Depth angle cover

SCALE

As Noted

DD DRAWING


DT-1

NGSS EXTERIOR MENUBOARD W/O SPEAKER

DESIGN SPECIFICATIONS ACCEPTED BY:

EST:	CLIENT:
SLS/PM:	LANDLORD:

THE INTENT OF THIS DRAWING IS TO SHOW A CONCEPTUAL REPRESENTATION OF THE PROPOSED SIGNAGE. DUE TO VARIATIONS IN PRINTING DEVICES AND SUBSTRATES, THE FINISHED PRODUCT MAY DIFFER SLIGHTLY FROM DRAWING.



1 5/8" RETAINER - 2'-11 1/2" -HINGE **CLEAR PLEX** HINGE 5'-3" HINGE HINGE DOORS ADHERE TO FRAME VIA FLATHEAD SCREWS

NCSS EXTERIOR MENUBOARD W/O SPEAKER - DT-1

HILTONDISPLAYS

106 W. Summit Hill Dr. • Knoxville TN 37902 P 800 353 9132 • F 864 242 2204 email: dunkinsigns@hiltondisplays.com

PART NUMBER

DD-DT-MB-NS

DESCRIPTION

2 PANEL DD MENUBOARD NO SPEAKER

CUSTOMER CONTACT

Michele Inglese

SALESMAN / PM

Preston Smith

DESIGNER

B.PERRY

DWG. DATE

10-16-14

REV. DATE / REVISION

06-19-15	10" Depth
07-22-15	8" Depth angle cover

SCALE

As Noted

DD DRAWING

DT-1


NGSS EXTERIOR MENUBOARD W/O SPEAKER

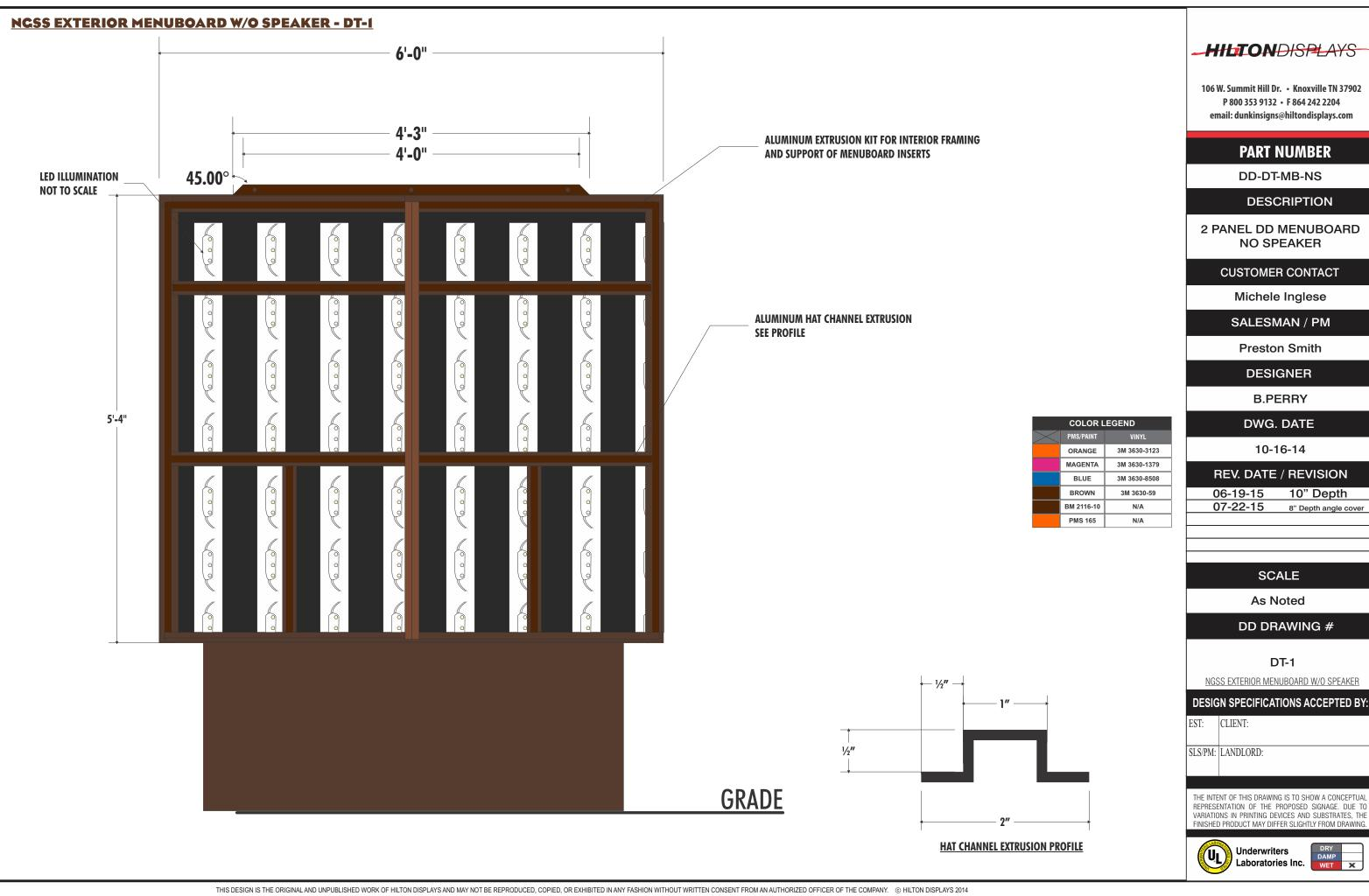
DESIGN SPECIFICATIONS ACCEPTED BY:

EST: CLIENT:

SLS/PM: LANDLORD:

THE INTENT OF THIS DRAWING IS TO SHOW A CONCEPTUAL REPRESENTATION OF THE PROPOSED SIGNAGE. DUE TO VARIATIONS IN PRINTING DEVICES AND SUBSTRATES, THE FINISHED PRODUCT MAY DIFFER SLIGHTLY FROM DRAWING.





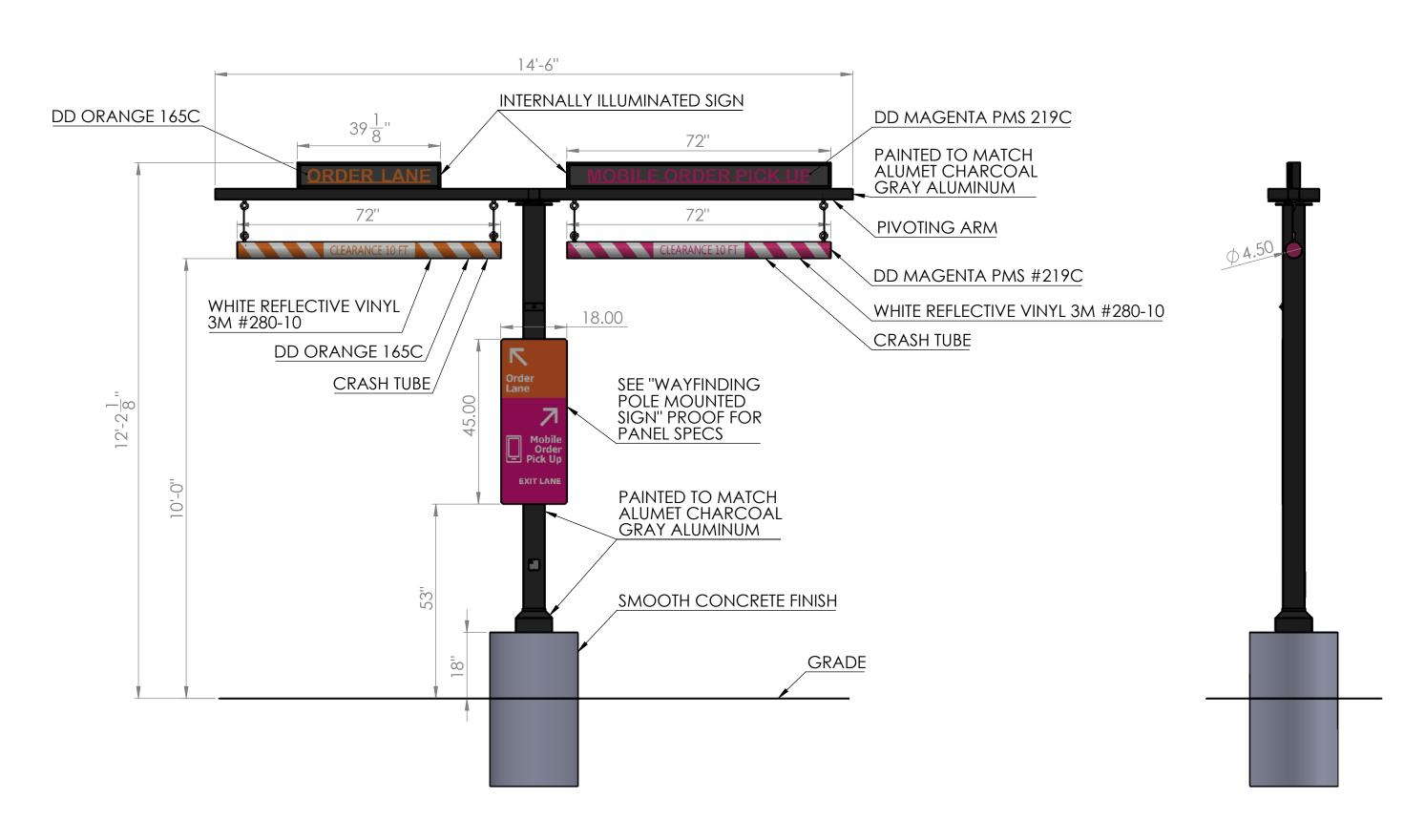
P 800 353 9132 • F 864 242 2204 email: dunkinsigns@hiltondisplays.com

2 PANEL DD MENUBOARD

06-19-15	10" Depth
07-22-15	8" Depth angle cover

EST:	CLIENT:
CI C/DM.	LANDLORD:
SLS/PIVI:	LANDLUKD:

REPRESENTATION OF THE PROPOSED SIGNAGE. DUE TO VARIATIONS IN PRINTING DEVICES AND SUBSTRATES, THE FINISHED PRODUCT MAY DIFFER SLIGHTLY FROM DRAWING





Uni-Structures, Inc.

8540 COBB CENTER DR.
STE 100 KENNESAW, GA 30152

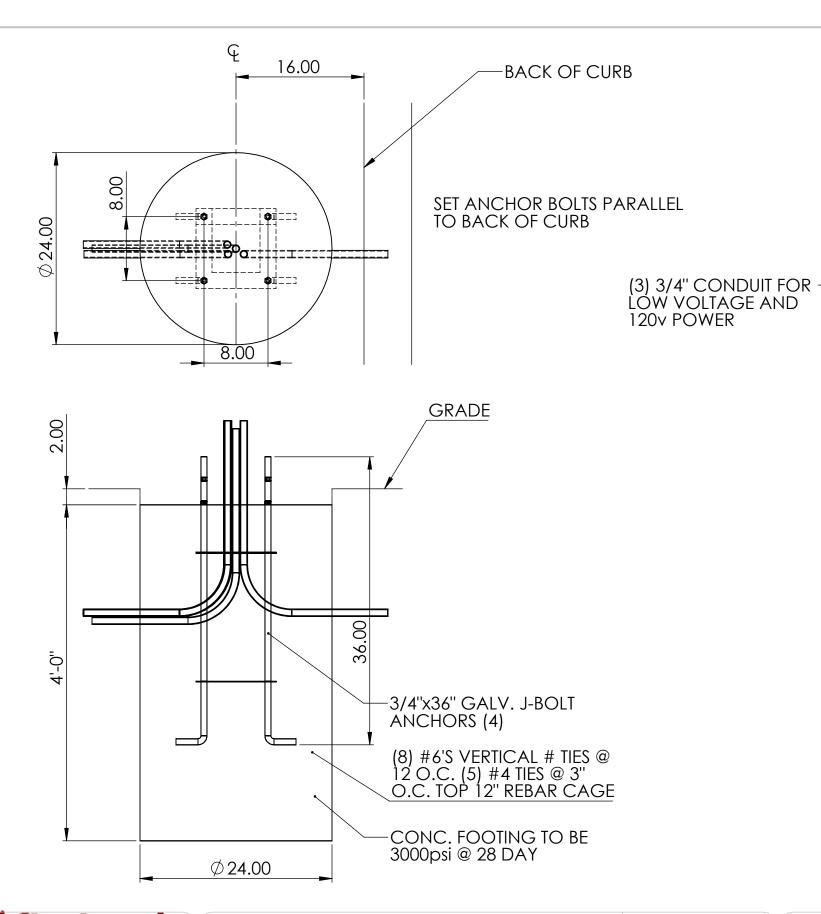
PHONE: (770)-499-2000 PHONE: (800)-386-9864

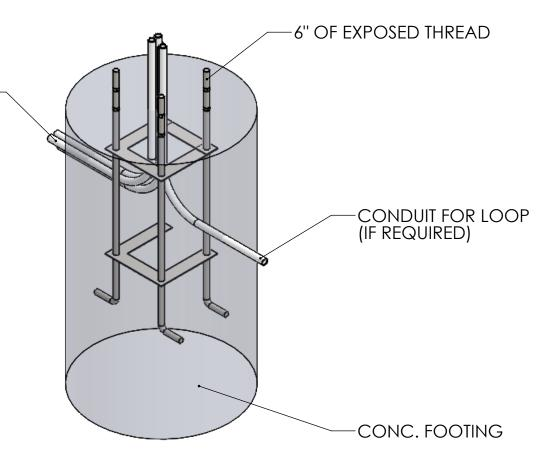
NOTE:

THIS IS AN ORIGINAL, COPYRIGHTED DRAWING BY UNI-STRUCTURES, INC. (USI) AND SUBMITTED FOR YOUR PERSONAL USE IN CONNECTION WITH A PROJECT BEING PLANNED FOR YOU BY UNI-STRUCTURES, INC. AND IS NOT TO BE SHOWN TO ANYONE OUTSIDE YOUR ORGANIZATION, NOR IS IT TO BE USED, COPIED, REPRODUCED, OR EXHIBITED IN ANY FORM WITHOUT THE EXPRESS WRITTEN CONSENT OF USI, PURSUANT TO USI TERMS AND CONDITIONS. COPYRIGHT @2008-2017, UNI-STRUCTURES, INC. ALL RIGHTS RESERVED WORLDWIDE

OVERVIEW: DOUBLE CLEARANCE BAR

PART #:
DUNKIN_DOUBLE_CLEARANCE_BAR
SHEET: 1 OF 9





ANY SITE SPECIFIC ENGINEERING SUPERSEDES THIS DETAIL

8540 COBB CENTER DR.

STE 100 KENNESAW, GA 30152 PHONE: (770)-499-2000 PHONE: (800) - 386 - 9864

Uni-Structures, Inc. CLIENT: DUNKIN DONUTS

MADE IN THE USA

DATE:

LOCATION: Marietta, GA

ASSEMBLY #: ##### DWG #: STORE: FILE LOCATION: Z:\00----Projects\Dunkin Donuts\4----Standards\Clearance Bar Double\

SALES: D. McDougal

DESIGNER: D. Carter

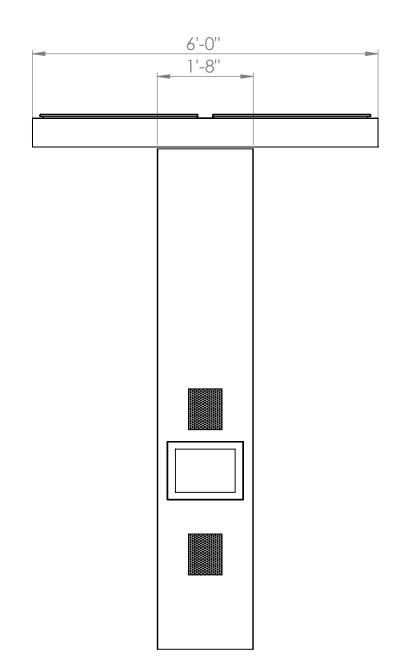
SCALE: NTS

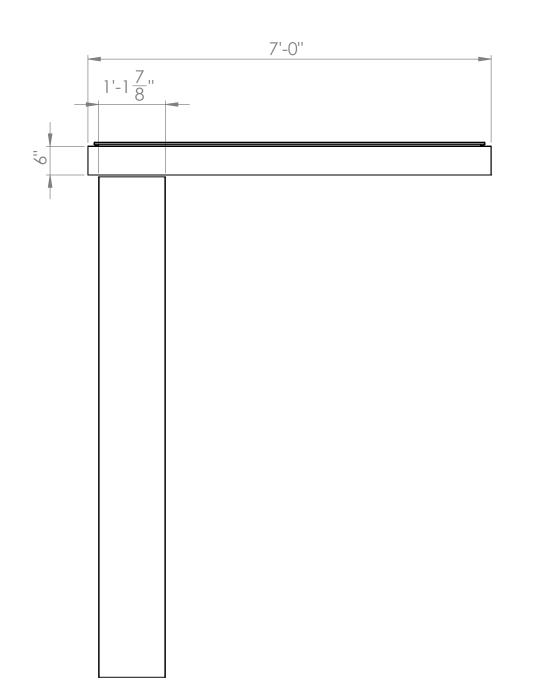
THIS IS AN ORIGINAL, COPYRIGHTED DRAWING BY UNI-STRUCTURES, INC. (USI) AND SUBMITTED FOR YOUR PERSONAL USE IN CONNECTION WITH A PROJECT BEING PLANNED FOR YOU BY UNI-STRUCTURES, INC. AND IS NOT TO BE SHOWN TO ANYONE OUTSIDE YOUR ORGANIZATION, NOR IS IT TO BE USED, COPIED, REPRODUCED, OR EXHIBITED IN ANY FORM WITHOUT THE EXPRESS WRITTEN CONSENT OF USI, PURSUANT TO USI TERMS AND CONDITIONS. COPYRIGHT @2008-2017, UNI-STRUCTURES, INC. ALL RIGHTS RESERVED WORLDWIDE

FOOTING DETAIL


PART #: 200066-08

SHEET: 9 OF 9











Uni-Structures, Inc. CLIENT: DUNKIN

8540 COBB CENTER DR. STE 100 KENNESAW, GA 30152 PHONE: (770)-499-2000

PHONE: (800)-386-9864

MADE IN THE USA DATE:01/24/2018 LOCATION: CITY, ST STORE: #### DI ASSEMBLY #: 203162-01 DWG #: 1015A FILE LOCATION: \\DC1\Design Files\0----SolidWorks Files\ SALES: DANA McDOUGAL DESIGNER: CJ MAYS SCALE: NTS

NOTE:

THIS IS AN ORIGINAL, COPYRIGHTED DRAWING BY UNI-STRUCTURES, INC. (USI) AND SUBMITTED FOR YOUR PERSONAL USE IN CONNECTION WITH A PROJECT BEING PLANNED FOR YOU BY UNI-STRUCTURES, INC. AND IS NOT TO BE SHOWN TO ANYONE OUTSIDE YOUR ORGANIZATION, NOR IS IT TO BE USED, COPIED, REPRODUCED, OR EXHIBITED IN ANY FORM WITHOUT THE EXPRESS WRITTEN CONSENT OF USI, PURSUANT TO USI TERMS AND CONDITIONS, COPYRIGHT @2008-2017, UNI-STRUCTURES, INC. ALL RIGHTS RESERVED WORLDWIDE

ASSEMBLY #: 203162-01

SHEET: 1 OF 1